



# Ellisys Type-C<sup>™</sup> Tracker<sup>™</sup> Analyzer

Protocol and Electrical Analysis Tool for Type-C Communications Standards

Compact • Comprehensive • Precise

## **Sales Contact:**

USA: +1.866.724.9185

Asia: +852 3073 2033

Europe: +41 22 777 77 89







## **Ellisys Type-C™ Tracker Analyzer**Protocol and Electrical Analysis Tool for Type-C Communications Standards



# All-in-one, super-portable, multi-protocol Type-C analyzer with voltage tracking, integrated logic analysis, and Alternate Mode support.

#### **Overview**

Pocket-sized and bus-powered, the Ellisys Type-C Tracker delivers comprehensive support for a multitude of protocols and electrical signaling that operate over the USB Type-C connection standard.

Detailed decoding of packets, transactions, and other communications is provided in a flexible and easy to understand manner over the field-proven and ubiquitous Ellisys software application. The Tracker provides a variety of error detections, precision timing tools, and performance measurement tools. Designed with ease-of-use in mind, the Type-C Tracker is the ideal companion for a wide variety of tasks associated with Type-C product development.

## **Protocol Analysis**

Captured protocols and voltages, along with captured logic signals, are presented to the user real-time by the Ellisys application software. An assortment of displays provides an intuitive understanding of traffic, protocol sequences, performance criteria, error conditions, electrical characteristics, timing details, standard/class decoding, protocol decoding, and more.

The physical capture of supported communications is accomplished using latest-generation hardware capture technology to non-intrusively tap and reliably pass through supported protocols while passively passing gigabit traffic.

## **Integrated Logic Analysis**

The integrated logic analysis provides developers with efficient and convenient visualization of external digital signals (such as discrete outputs of FPGA/ASIC) in synchronization with all other captured traffic. Captured GPIOs can be grouped into buses and given user-defined names for easy identification.

## **Precision Timing Characterization**

All protocol traffic, logic signals, and voltages of Type-C signaling and power lines (CC, Vconn, SBU\_A, SBU\_B, and Vbus) are tracked using the Instant Timing view. These events are perfectly synchronized with each other and with the Overview windows. Precision timing measurements can be made between any events within the Timing view to precisely characterize timings. Throughput and statistical information is also provided. Events selected in the Overviews are highlighted and aligned to the Instant Timing view.

## **Voltage State Tracking**

Tracking Type-C electrical signaling is crucial to understand state machine behaviors. Timings and voltage levels of the various Type-C signaling and power lines have specific meanings and purposes. When not properly implemented, they can wreak havoc with an implementation. Additionally, it is important to precisely relate these voltage values and states to protocol events for performance characterizations and debug exercises. The Type-C Tracker application provides accurate monitoring of Vbus, Vconn, SBU\_A, SBU\_B, and CC in the Instant Timing view, associated with any captured logic signals and protocol packets and events.

#### **Alternate Mode Traffic**

USB Power Delivery protocol provides a wide array of mechanisms to negotiate power, and can also be used as a sideband channel for standard and vendor-defined messages. Additionally, Power Delivery provides methods to discover, enter, and exit alternative modes, identified by a unique identifier (SVID) and defined by vendors or standards bodies outside of the scope of the USB Implementers Forum (USB-IF). The Type-C Tracker supports capture and decoding of ALT Mode entry, discovery, and exit protocols as well as ALT Mode commands. Additionally, the Tracker supports several ALT Mode protocols that are conveyed over the Type-C sideband lines (SBU\_A and SBU\_B), including DisplayPort Auxiliary (AUX) traffic and UART for Thunderbolt 3.

## Type-C Port Controller and I<sup>2</sup>C

Located between a Type-C Port Manager (TCPM) and a Type-C Port Controller (TCPC), the Type-C Port Controller Interface (TCPCI) is a standardized connection between I<sup>2</sup>C devices. The Type-C Tracker captures and decodes TCPCI traffic over the Logic GPIO connection, and can be configured to capture other vendor-specific I<sup>2</sup>C protocols (multiple such protocols, concurrently).

## **UART, SPI, and SWD Protocols**

The Type-C Tracker supports capture of UART, Serial Peripheral Interface (SPI), and Serial Wire Debug (SWD) protocols over its logic connection interface. Traffic captured is displayed in tight synchronization with all other traffic captured by the analyzer. Detailed decoding is provided and each protocol is displayed chronologically in dedicated Overview windows.

## **Powerful Ellisys Features**

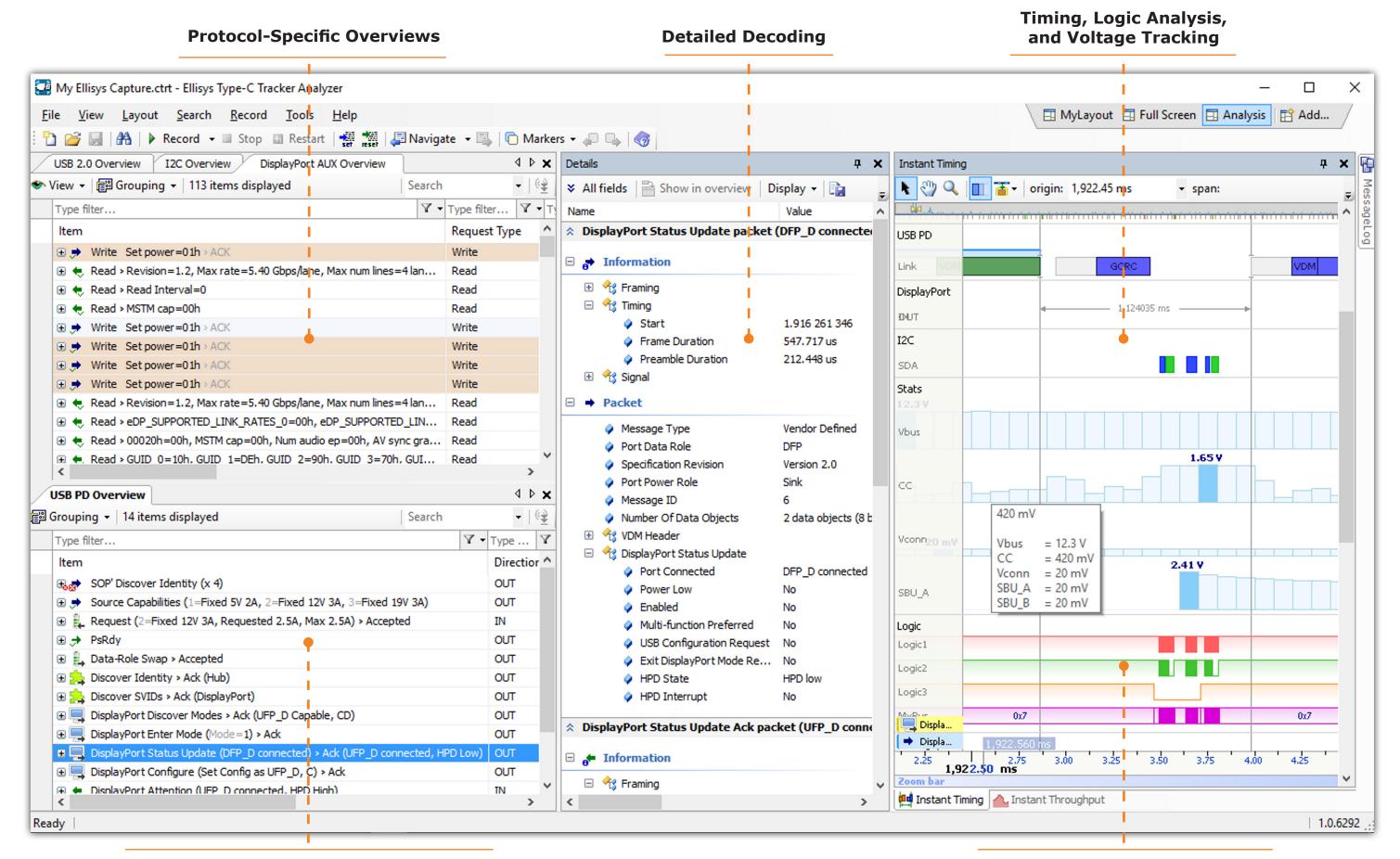
- All-in-One: Concurrent and tightly synchronized capture of USB Power Delivery protocol, Type-C voltage tracking (Vconn, Vbus, SBU, and CC), USB 2.0, Thunderbolt™ 3 UART and DisplayPort™ auxiliary (AUX) signaling over the Type-C SBU lines, alternate (ALT) mode support for DisplayPort, HDMI, and Thunderbolt, and capture and decoding of Serial Wire Debug (SWD) protocol, UART, Serial Peripheral Interface (SPI), I²C vendor-specific protocols, and Type-C Port Controller Interface traffic over I²C.
- Bus-Powered: Just attach to your computer's USB port and go, no bricks to carry around.
- Super Portability: Pocket-sized at 63.5 x 63.5 x 12 mm (2.5" x 2.5" x 0.47")
- **Real-Time Display:** Visualize captured traffic in real time with the efficiency of 5th generation Ellisys protocol analysis software.
- Precision Timing: Understand timing issues quickly with highly accurate timing characterizations of all captured protocols, electricals, and logic signals.
- Professional Software: Use the acclaimed, widely adopted and highly flexible Ellisys multiprotocol analysis software.
- Secure Cloud Access: Quickly and easily exchange captures and bookmarks with colleagues using the built-in secure cloud feature.
- Detailed Protocol Decoding: All elements from the latest specifications to the fields bits and bytes.
- Integrated Logic Analysis: Visualize digital signals such as GPIOs, interrupts, debug ports, etc., concurrently and perfectly synchronized with all other captured traffic.
- Free Maintenance: Free lifetime software updates as well as free fully-featured viewer software.
- **Field Upgradeability:** Type-C Tracker analyzers are field upgradeable to allow the addition of features (i.e., to advance from one Edition to another).



I was involved in the effort associated with the original USB compliance program and have seen USB grow to become what many people believe to be the most successful communications standard ever, **said Kosta Koeman**, **senior software engineer at CK Software Consulting**. We've seen a lot of changes and growth with USB over the years, but the USB Type-C specification changes the game immensely as it draws in other technologies previously unrelated to USB. This ubiquity creates challenges in testing and validation. The Ellisys Type-C Tracker clearly meets these challenges with a unique, smartly designed approach and will be a key asset for any developer working on Type-C.

Protocol and Electrical Analysis Tool for Type-C Communications Standards





**Up to 16 External Logic Signals** 



## **Protocol-Specific Overviews**

The Overviews are the main display window, and each protocol is provided an its own Overview. Packets, transactions, transfers, and other events are displayed chronologically from top to bottom in a very flexible format. These windows are highly configurable with columns and content that are fully controlled by the user. Instant Filters are provided for standard or user-added columns to create an efficient work environment by reduce the need to search or scroll through unneeded information.

Time	Item	Direction	Port Data Role	Payload	Sta
1.502 110 287	SOP' Discover Identity (x 4)	OUT		4 bytes (01 80 00 FF)	OK
1.509 305 927	⊕   → Source Capabilities (1=Fixed 5V 2A, 2=Fixed 12V 3A, 3=Fixed 19V 3A)	OUT	UFP	12 bytes (C8 90 01 2E 2C C1 03 00 2C F1 05 00)	OK
1.513 138 766	Request (2=Fixed 12V 3A, Requested 2.5A, Max 2.5A) ➤ Accepted	IN	DEP	4 bytes (FA E8 03 22)	OK
1.552 851 863	⊕ → PsRdy	OUT	UFP	No data	OK
1.554 736 849	⊕ 🔒 Data-Role Swap > Accepted	OUT	UFP	No data	OK
1.642 801 207	⊕	OUT	UFP	4 bytes (01 80 00 FF)	OK
1.731 681 002	⊕	OUT	UFP	4 bytes (02 80 00 FF)	OK
1.820 173 401	⊕ ■ DisplayPort Discover Modes > Ack (UFP_D Capable, CD)	OUT	UFP	4 bytes (03 80 01 FF)	OK
1.908 595 871	□ ■ DisplayPort Enter Mode (Mode=1) > Adx	OUT	UFP	4 bytes (04 81 01 FF)	OK
1.908 595 871	⊕ ⇒ DisplayPort Enter Mode (Hode = 1)	OUT	UFP	4 bytes (04 81 01 FF)	OK
1.910 349 732	■ ♥ DisplayPort Enter Mode Ack	IN	UFP	4 bytes (44 81 01 FF)	OR
1.916 261 346	□ ■ DisplayPort Status Update (DFP_D connected) → Ack (UFP_D connected, HPD Low)	OUT	UFP	8 bytes (10 81 01 FF 01 00 00 00)	OR
1.916 261 346	⊕ → DisplayPort Status Update (DFP_D connected)	OUT	UFP	8 bytes (10 81 01 FF 01 00 00 00)	OR
1.918 147 972	□ ♥ DisplayPort Status Update Ack (UFP_D connected, HPD Low)	IN	DFP	8 bytes (50 81 01 FF 0A 00 00 00)	OR
1.918 147 972	<ul> <li>DisplayPort Status Update Ack packet (UFP_D connected, HPD Low)</li> </ul>	IN	UFP	8 bytes (50 81 01 FF 0A 00 00 00)	OR
1.918 946 391	✓ GoodCrc packet	OUT	DFP	No data	OR
	■ 📮 DisplayPort Configure (Set Config as UFP_D, C) > Ack				
1.922 311 255	⊕ ⇒ DisplayPort Configure (Set Config as UFP_D, C)	OUT	UFP	8 bytes (11 81 01 FF 06 04 00 00)	OR
1.924 197 646	⊕ ♥ DisplayPort Configure Ack	IN	DFP	4 bytes (51 81 01 FF)	OK
1.926 218 228	⊕ ♥ DisplayPort Attention (UFP_D connected, HPD High)	IN	DFP	8 bytes (06 81 01 FF 8A 00 00 00)	OR
1.926 218 228	<ul> <li>DisplayPort Attention packet (UFP_D connected, HPD High)</li> </ul>	IN	UFP	8 bytes (06 81 01 FF 8A 00 00 00)	OR
1.927 033 906	✓ GoodCrc packet	OUT	DFP	No data	OR
1.955 575 404	⊕ ♥ DisplayPort Attention (UFP_D connected, HPD Low)	IN	DFP	8 bytes (06 81 01 FF 0A 00 00 00)	OR
2.939 502 070	⊕ DisplayPort Attention (UFP_D connected, HPD High)	IN	DEP	8 bytes (06 81 01 FF 8A 00 00 00)	OR

Overviews can be stacked, placed side by side, or hidden as needed to create ideal working conditions and enhance visual understandings of Type-C traffic of various types. Smart approaches to the display of packets and transactional groupings are provided and are designed to meet the needs of a wide variety of high- and low-level debug and validation tasks.

## **Precision Timing Analysis**

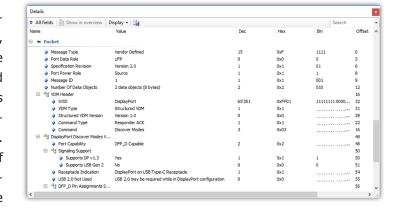
The Instant Timing view is another Ellisys innovation, popular with our users across all our product platforms. All packets and other protocol events captured by the Tracker are presented in this view with tight precision and with precise synchronization to other views, to other protocols or logic signals, and to USB Power Delivery and Type-C voltage states. A variety of manual timing cursors and fly-over indications are provided.



External logic signals can be captured over the Logic/ GPIO connection and displayed in discrete formats and in grouped bus formats, in synchronization with all other events captured. Bus throughput information is also provided to assist with characterizations of data transfer is-

## **Detailed Decoding**

Protocol traffic captured by the Tracker is smartly decoded to a progression of levels, from fields to bytes, to raw data. Overview selections are displayed in the Details view, broken down by fields and values defined by the pertinent specification. Selections in the Details view are highlighted in the Raw Data view, which provides options for binary, ASCII, hex and octal views. A variety of export formats are provided for each of these displays. Fields in the Details view can be inserted into the corresponding Overview to define a precise working environment for the task at hand.



#### **Ellisys Type-C™ Tracker Analyzer**

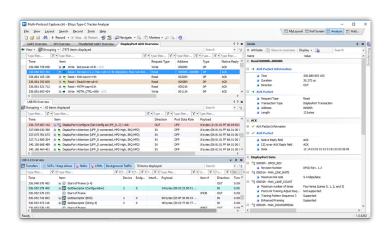
Protocol and Electrical Analysis Tool for Type-C Communications Standards



Control Computer

## **Multi-Protocol Support**

Having one tool to manage several protocols and electrical states over USB Type-C is economical and provides the user with time-saving approaches to debug and validation exercises. The protocols supported by the Tracker can be captured concurrently and visualized in real time with precise timings. The flexibility of the Ellisys software suite allows the user an unlimited number of options to present information, based on the requirements of the task at hand.



Control


## **Typical Setups**

## **Type-C Communications and Voltages**

Products under test (PUTs) are connected to the Type-C receptacles on the front panel of the Tracker, with a Control Computer connected to the Tracker for power and application control. All supported traffic is captured and upload-

ed real-time to the Control Computer. Gigabit signaling is passed through the analyzer. Conveniently, the Tracker's capture engine will automatically determine which Type-C Communications Channel (CC)

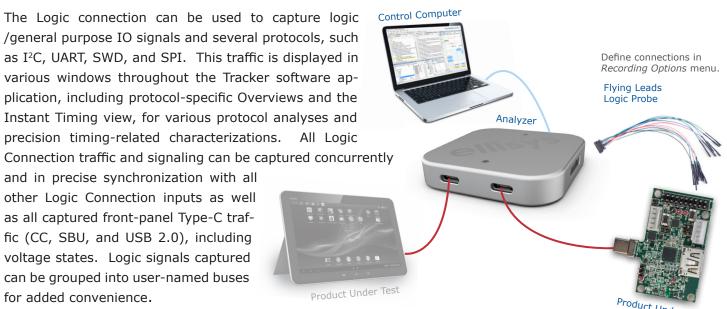
pin is being used for USB Power Delivery communications and which pin is being used for Vconn. Various protocols operating over the Type-C Sideband Use (SBU) lines are also captured, in addition to USB 2.0 traffic. A special cable (not shown) is supplied to manage proper signal routing.



#### Logic Signals, TCPCI/I2C, and Other Serial Protocols

The Logic connection can be used to capture logic /general purpose IO signals and several protocols, such as I<sup>2</sup>C, UART, SWD, and SPI. This traffic is displayed in various windows throughout the Tracker software application, including protocol-specific Overviews and the Instant Timing view, for various protocol analyses and precision timing-related characterizations. All Logic

and in precise synchronization with all other Logic Connection inputs as well as all captured front-panel Type-C traffic (CC, SBU, and USB 2.0), including voltage states. Logic signals captured can be grouped into user-named buses for added convenience.



#### **Ellisys Type-C™ Tracker Analyzer**

#### **Protocol and Electrical Analysis Tool for Type-C Communications Standards**



## **Technical Specifications**

#### **Connectors**

- Link under test (2): USB Type-C
- · Control connection: USB Type-C
- Logic: 16 general purpose inputs/outputs with configurable level and threshold
- Sync (2): USB Micro A-B (reserved for future use)
- Power: Bus-powered via control connection (5 V ±10%)

#### **Supported Protocols**

- USB Power Delivery 2.0 and 3.0
- USB Power Delivery Vendor-Defined Messages
- USB Type-C voltage states
- USB 2.0
- DisplayPort<sup>™</sup> alternate mode
- DisplayPort<sup>™</sup> auxiliary (AUX) signaling over SBU
- · Thunderbolt 3 Control signaling over SBU
- · HDMI Alt Mode, DDC, CEC
- TCPCI (Type-C Port Controller Interface)
- I<sup>2</sup>C (Inter Integrated-Circuits)
- UART (Universal Asynchronous RX/RX)
- SPI (Serial Peripheral Interface)
- SWD (Serial Wire Debug)

#### **Timing**

- Timing resolution of 5 ns
- Relative and time-of-day (UTC and local) timestamps with 1 ns precision
- Zero-reference timestamp placement
- · Click/drag timing cursors
- Packet, frame, and preamble duration tracking
- Bit-rate tracking

## **Supported Operational Modes**

- · Direct operation via GUI
- Remote API automation operation

#### **LED Indicators**

- · Activity and control indicators
- USB connection statuses
- Operating statuses

#### **Analyzer General Capabilities**

- Concurrent, synchronized capture of all supported protocols, electrical signaling, and logic signals
- Multiple-unit synchronization capability (future)
- Real-time display of captured traffic
- · Hardware filtering for select protocols
- Display filters
- Bookmark placement and import/export
- · Secure cloud upload/download of saved files
- · Customizable overview columns
- · Real-time user message-log injection
- · Bus powered operations

#### **Logic Capabilities**

- 16 inputs (max 3.6V)
- · Configurable level and threshold
- Timing resolution of 400 ns, accuracy 5 ns
- Bandwidth of 50 MHZ

#### **USB Power Delivery Capabilities**

- Non-intrusive probing
- Custom Type-C analysis cable for Vconn monitoring
- Packet and transaction error detection and display
- Synchronized timing between packets and all USB Type-C voltages
- Vendor-defined message support
- Detailed field/byte/bit decoding of alternate mode commands, PD traffic, VDMs

#### **USB 2.0 Capabilities**

- Support of LS (1.5 Mbps), FS (12 Mbps), and HS (480 Mbps)
- Device class support
- Standard descriptors support
- Automatic speed detection
- · Precise tracking of line states
- · Non-intrusive probing
- Timing resolution of 16.7 ns
- · Hardware filtering of NAK transactions
- Payload truncation filtering
- · Data payload throughput tracking
- Packet and transaction error detection and display

#### **Electrical Capture Capabilities**

- Measurement and synchronized tracking of Vbus, SBU\_A, SBU\_B, CC and Vconn
- Automatic detection of Type-C orientation

#### **Enclosure**

- 63.5 x 63.5 x 12 mm (2.5" x 2.5" x 0.47")
- 70 g (0.15 lbs)

#### Maintenance and Licensing

- · Free lifetime updates no maintenance fees
- Free full-featured viewer application easily share annotated traces between computers and colleagues
- Use Ellisys hardware on any computer, no additional licenses needed

#### **Product Warranty**

 1-year limited hardware warranty for Standard editions, 2-years for Pro edition

#### **Minimum Requirements**

- · Windows 7 and later, 32 or 64 bits
- 1280 x 1024 display resolution
- USB 2.0 EHCI host controller

## **Ordering Information**

Description	Code	
Ellisys Type-C Tracker Analyzer - Standard Edition - DP (Standard features plus DisplayPort Support, 1-year warranty)	CTR1-A- STD-DP	
Ellisys Type-C Tracker Analyzer - Standard Edition - TB (Standard features plus Thunderbolt Alt Mode and SBU UART Support, 1-year warranty)	CTR1-A- STD-TB	
Ellisys Type-C Tracker Analyzer - Standard Edition - TCPC (Standard features plus Type-C Port Controller and I <sup>2</sup> C Support, 1-year warranty)	CTR1-A- STD-TCPC	
Ellisys Type-C Tracker Analyzer - Standard Edition - HDMI (Standard features plus HDMI Alt Mode Support, 1-year warranty)	CTR1-A- STD-HDMI	
Ellisys Type-C Tracker Analyzer - Pro Edition (Includes all features of all Standard Editions plus SPI, UART and SWD capture, 2-years warranty)	CTR1-A- PRO	

## More information at: www.ellisys.com/ctracker

Copyright © 2017 Ellisys. All rights reserved. Ellisys, the Ellisys logo, Better Analysis and Ellisys. USB Type-C™ is a trademark of the USB Implementers Forum. Tracker™ and C-Tracker™ are trademarks of Ellisys. DisplayPort and the DisplayPort logo are trademarks owned by the Video Electronics Standards Association (VESA in the United States and other countries. Thunderbolt and the Thunderbolt logo are trademarks of Intel Corporation in the U.S. and/or other countries. Microsoft Corporation in the U.S. and/or other countries. Celeron, Centrino, Intel, the Intel logo, Intel Atom, Intel Core, Intel Thisde, the Intel Inside logo, Intel Atom, Intel Core, Intel Thisde, the Intel Inside logo, Intel VPTO, Intel Xeon Phi, Itanium, Pentium, and Xeon are trademarks of Intel Corporation or its subsidialreis in the U.S. and/or other countries. All products or services mentioned in this manual are covered by trademarks, service marks, or product names as designated by the companies who market those products. Ellisys reserves the right to change the specifications without notice. Information in this publication is provided "as is" without warranty of any kind, either express or implied. Pictures in this publication are for illustration only; actual products may differ.

## **Editions**

Features	Std DP	Std HDMI	Std TB	Std TCPC	Pro
USB Power Delivery	х	х	x	x	x
Voltage Tracking for CC, Vconn, SBU, Vbus	х	х	x	x	x
USB 2.0	x	x	x	x	x
Logic/GPIO Signals	х	х	x	x	х
DisplayPort AUX and Alt Mode	x				x
HDMI DDC, CEC, and Alt Mode		х			x
Thunderbolt 3 Control and Alt Mode			x		x
USB Type-C Port Controller (TCPCI) and I <sup>2</sup> C				x	x
Serial Peripheral Interface (SPI)					x
UART					х
Serial Wire Debug (SWD)					x
Warranty	1 year	1 year	1 year	1 year	2 years

